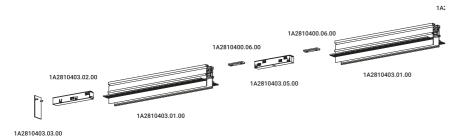


Plasterboard track for recessed installation. It is designed for use with state-of-the-art LED modules to create a wide range of light beams. FRAMELESS /2016

Layout example



/ 2016 FRAMELESS

Systems / Direct / Indoor

Material

Finish .03 Matt White .04 Matt Black



DOT FRAMELESS

13W 48V DC 2700K / 3000K

CRI 97

Driver not included

DALI

 Matt White - 2700K - DALI
 1A0090303.27.01

 Matt White - 3000K - DALI
 1A0090303.30.01

 Matt Black - 2700K - DALI
 1A0090403.27.01

 Matt Black - 3000K - DALI
 1A0090403.30.01

The sizes are expressed in inches.

FRAMELESS /2016

Compulsory accessories

Installation kit



Plasterboard track 0.49"		Not include
Matt Black	48V DC - Max 15A - Lenght 78.74" - Cut-out 78.74" x 0.49"	1A2810403.01.00



Power connector		Not included
Matt Black	Output 48V - Max 15A	1A2810403.02.00



End cap for power connector	Not included
Matt Black	1A2810403.03.00



End cap	Not included
Matt Black	1A2810400.04.00



Linear connector			Not included
Matt Black	Output 48V - Max 15A	1A2810403.05.00	







Clamp with M6 grippe	Not included
	1A2810000.07.00



1A2810000.08.00	

The sizes are expressed in inches.

/ 2016 FRAMELESS

Compulsory accessories

Installation kit



Plaster installation guard		
Lenght 78.74"	1A2810000.09.00	



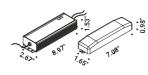
Cı	ıtting tool		Not included
		1A2810000.10.00	

Other accessories

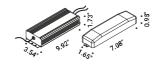


Lens				Not included
Beam - 14°	2700K - CRI 97 - 983lm	DOT FRAMELESS	1A3090000.00.00	
	3000K - CRI 97 - 1038lm			
Beam - 24°	2700K - CRI 97 - 943lm	DOT FRAMELESS	1A3100000.00.00	
	3000K - CRI 97 - 996lm			
Beam - 36°	2700K - CRI 97 - 955lm	DOT FRAMELESS	1A3110000.00.00	
	3000K - CRI 97 - 1005lm			
Beam - 50°	2700K - CRI 97 - 965lm	DOT FRAMELESS	1A3120000.00.00	
	3000K - CRI 97 - 1016lm			

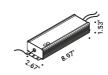
Electrical power supply



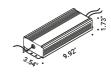
Remote power supply kit - TRIAC	Not included
Input 120V - 60Hz -	1A2810003.11.00
Output 48V - 150W - IP67 - DALI	



Remote power supply kit	Not included
Input 120V - 60Hz - Output 48V - 320W - IP67 - DALI	1A2810003.12.00



Driver LED		
100-240V	48V/150W/IP67/1-10V	1Z1120250



Driver LED			Not included
100-240V	48V/320W/IP67/1-10V	1Z1120380	