

Davide Groppi / 2017

It is our Infinito model turned around, with the light flowing downwards.

The 9 mm wide stainless steel strip can run perfectly up to 36 metres in length

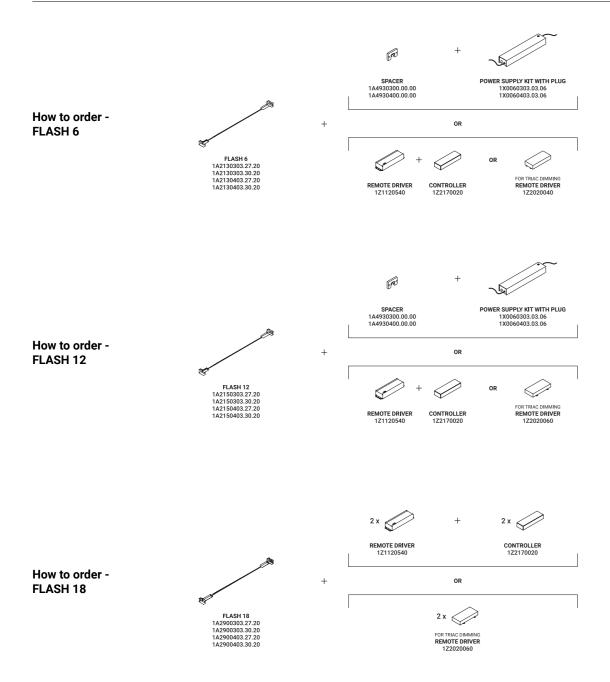
(standard versions at 6 / 12 / 18 metres in length).

The ideal solution for direct illumination of spaces with very high ceilings.

The ideal solution for direct illumination of spaces with very high ceilings. Its name pays homage to the famous comic book superhero, who can run seven times the speed of light.

FLASH 6 - FLASH 12 - FLASH 18

Davide Groppi / 2017



Davide Groppi / 2017 FLASH

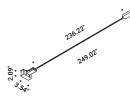
Wall-Systems / Direct / Indoor

Metal

Material

Finish .03 Matt White .04 Matt Black

Note LED module 236.22" / 472.44" long available with dual emission - LED module 196.85" / 393.70" long with Tunable White technology available with dual emission - Harmonic steel strip 0.39" wide - Can be cut every 1.90".



FLASH 6

Length 236.22"

Max 45W

24V DC

2700K - 5592lm / 3000K - 5700lm

CRI >90

Driver not included

Matt White - 2700K

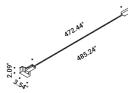
Matt White - 3000K

Matt Black - 2700K

Matt Black - 3000K

1A2130303.27.20 1A2130303.30.20 1A2130403.27.20 1A2130403.30.20

C UL US



FLASH 12

Length 472.44"

Max 90W

24V DC

2700K - 11184lm / 3000K - 11400lm

CRI >90

Driver not included

Matt White - 2700K

Matt White - 3000K

Matt Black - 2700K

Matt Black - 3000K

Matt White - 2700K

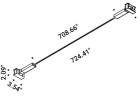
Matt White - 3000K

Matt Black - 2700K

Matt Black - 3000K

1A2150303.27.20 1A2150303.30.20 1A2150403.27.20 1A2150403.30.20

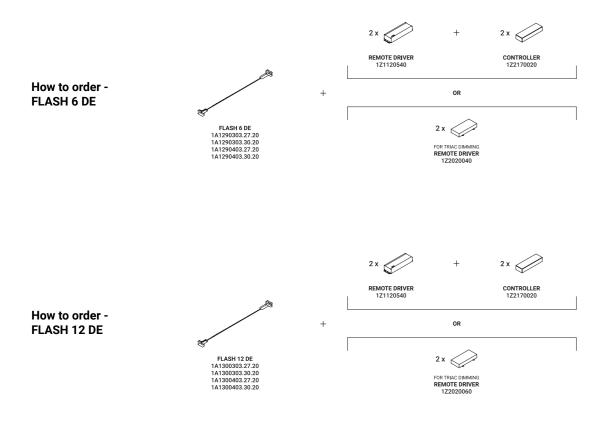
CUL)US



FLASH 18

Length 708.66" Max 135W 24V DC 2700K - 16758Im / 3000K - 20124Im CRI >90 Driver not included 1A2900303.27.20 1A2900303.30.20 1A2900403.27.20 1A2900403.30.20

FLASH 6 DE - FLASH 12 DE Davide Groppi / 2017



Davide Groppi / 2017 FLASH



FLASH 6 DE
Length 236.22" Dual emission and double switch
Max 90W
24V DC

24V DC 2700K - Up 5592lm - Down 5592lm / 3000K - Up 5700lm - Down 5700lm CRI >90

Driver not included

 Matt White - 2700K
 1A1290303.27.20

 Matt White - 3000K
 1A1290303.30.20

 Matt Black - 2700K
 1A1290403.27.20

 Matt Black - 3000K
 1A1290403.30.20



FLASH 12 DE

Length 472.44" Dual emission and double switch
Max 180W
24V DC
2700K - Up 11184lm - Down 11184lm /
3000K - Up 11400lm - Down 11400lm
CRI >90
Driver not included

 Matt White - 2700K
 1A1300303.27.20

 Matt White - 3000K
 1A1300303.30.20

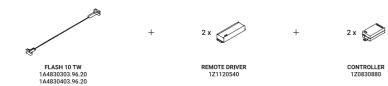
 Matt Black - 2700K
 1A1300403.27.20

 Matt Black - 3000K
 1A1300403.30.20

FLASH 5 TW - FLASH 10 TW Davide Groppi / 2017







Davide Groppi / 2017 FLASH

Note Tunable White describes the variable colour temperature controls from warm white to cool white light.

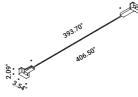


FLASH 5 TW Length 196.85" - Tunable White Max 50W

24V DC 2700/6500K - 7650lm CRI >90

Driver not included

Matt White - 2700/6500K Matt Black - 2700/6500K 1A4820303.96.20 1A4820403.96.20



FLASH 10 TW

Length 393.70" - Tunable White Max 100W

24V DC

2700/6500K - 15300lm CRI >90

Driver not included

Matt White - 2700/6500K Matt Black - 2700/6500K 1A4830303.96.20 1A4830403.96.20

FLASH 5 DE TW - FLASH DE 10 TW

Davide Groppi / 2017







REMOTE DRIVER 1Z1120540



x 📦

FLASH 5 DE TW 1A4840303.96.20 1A4840403.96.20 CONTROLLER 1Z0830880

How to order -FLASH 10 DE TW











REMOTE DRIVER 1Z1120540 CONTROLLER 1Z0830880 Davide Groppi / 2017 FLASH

Note Tunable White describes the variable colour temperature controls from warm white to cool white light.



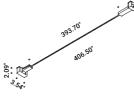
FLASH 5 DE TW

Length 196.85" - Dual emission -Tunable White Max 100W 24V DC

2700/6500K - 15300lm CRI >90

Driver not included

Matt White - 2700/6500K Matt Black - 2700/6500K 1A4840303.96.20 1A4840403.96.20



FLASH 10 DE TW

Length 393.70" - Dual emission -Tunable White

Max 200W 24V DC

2700/6500K - 30600lm

CRI >90

Driver not included

Matt White - 2700/6500K Matt Black - 2700/6500K 1A4850303.96.20 1A4850403.96.20

FLASH Davide Groppi / 2017

Compulsory accessories

Installation kit



Spacer				Not included
Matt White	For power supply kit with plug	FLASH 6 / FLASH 12	1A4930300.00.00	
Matt Black	For power supply kit with plug	FLASH 6 / FLASH 12	1A4930400.00.00	

Electrical power supply



Power supply kit with plug		Not included		
Matt White	Input 120V - 60Hz - Output 24V - Max 90W - IP20	FLASH 6 / FLASH 12	1X0060303.03.06	
Matt Black	Input 120V - 60Hz - Output 24V - Max 90W - IP20	FLASH 6 / FLASH 12	1X0060403.03.06	



Driver LED				Not included
120-277V	24V/60W/IP20/TRIAC - 1-10V	FLASH 6 / FLASH 6 DE	1Z2020040	



Driver LED				Not included
120-277V	24V/96W/IP20/TRIAC - 1-10V	FLASH 12 / FLASH 18 / FLASH 12 DE	1Z2020060	



Driver LED			Not included
100-240V	24V/96W/IP67/1-10V	FLASH 6 / FLASH 12 / 1Z112054	10
		FLASH 18 / FLASH 6 DE /	
		FLASH 12 DE /	
		FLASH 5 TW /	
		FLASH 10 TW /	
		FLASH 5 DE TW /	
		FLASH 10 DE TW	



Matt Black DALI - PUSH - 0/1-10V - IP20 FLASH 6 / FLASH 12 / 1Z2170020 FLASH 18 / FLASH 6 DF /	Controller			Not included
FLASH 12 DE	Matt Black	DALI - PUSH - 0/1-10V - IP20	FLASH 18 / FLASH 6 DE /	20



Controller Casambi - Tunable White			Not included
	FLASH 5 TW /	1Z0830880	
	FLASH 10 TW /		
	FLASH 5 DE TW /		
	FLASH 10 DE TW		

The sizes are expressed in inches.

Davide Groppi / 2017 FLASH

Optional accessories

Installation kit



Wall and ceiling rose	Not included
Matt White	1A3440303.00.00
Matt Black	1A3440403.00.00



Ceiling connection kit	Not in	ncluded
Matt Black	1A0080400.00.00	



Kit wall connection vertical sloped 45°	Not included
Matt Black	1A0120400.00.00



Kit wall connection sloped right 75°		Not include
Mat	Black	1A0340400.00.00



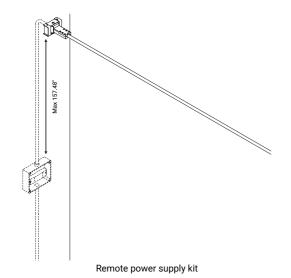
Kit wall connection sloped left 75°	Not included
Matt Black	1A0350400.00.00

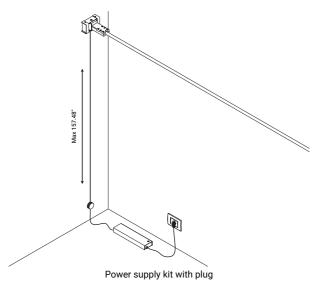


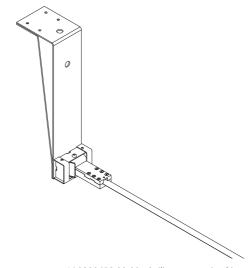
Wall back plate			Not included
Matt White	FLASH 6 / FLASH 12 /	1X0090300.01.00	
Matt Black	FLASH 18 / FLASH 6 DE /	1X0090400.01.00	
	FLASH 12 DE /		
	FLASH 5 TW /		
	FLASH 10 TW /		
	FLASH 5 DE TW /		
	FLASH 10 DE TW		
	FLASH 10 DE TW		



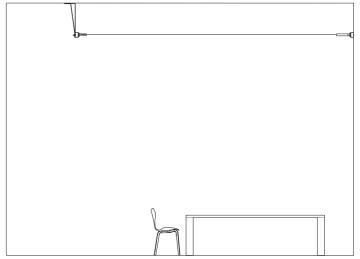
Swallows		Not included
Matt Black	1A0800400.00.00	



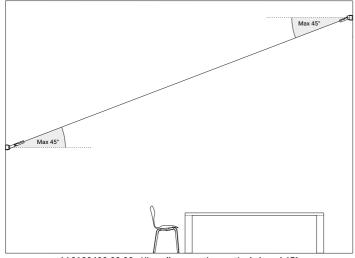




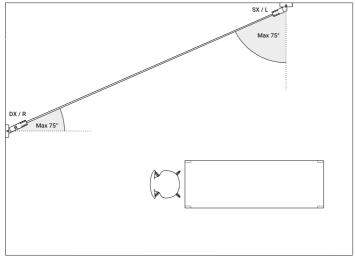
1A0080400.00.00 - Ceiling connection kit



1A0080400.00.00 - Example of installation with ceiling connection kit



1A0120400.00.00 - Kit wall connection vertical sloped 45°



1A0340400.00.00 - 1A0350400.00.00 - Kit wall connection sloped 75°

